

Fig. 2: MOSFETs on 1in. Synoptics (010) β- Ga₂O₃ wafer

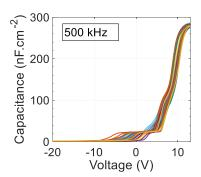


Fig. 3: Wafer-scale MOSCAP CV characterization

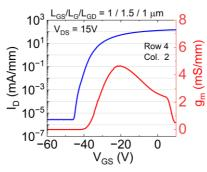


Fig. 4: Transfer Characteristics

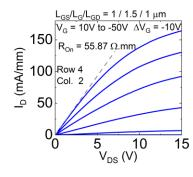


Fig. 5: Output Characteristics

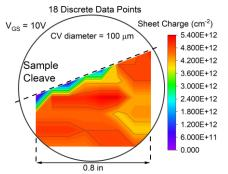


Fig. 6: Sheet charge map across the wafer at $+10V\ V_{GS}$ from CV measurements

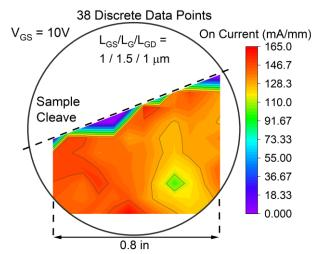


Fig. 7: On-current (I_D) map across the wafer at $V_{GS} = +10~V$, $V_{DS} = 15~V$ showing uniform current levels across the wafer

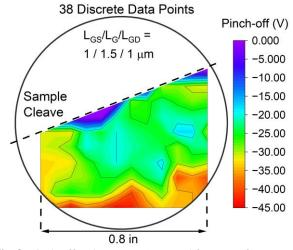


Fig. 8: Pinch-off Voltage Map (extracted from transfer curves) across the wafer